

Asian Journal of Fisheries and Aquatic Research

Volume 26, Issue 2, Page 10-19, 2024; Article no.AJFAR.111802 ISSN: 2582-3760

Zootechnical Performance of *Cyprinus carpio* Fry in Unfertilized Ponds Fed a Local Feed Formulated with *Musca domestica* Larvae Flour

Ngouana Tadjong Ruben ^{a*}, Zango Paul ^a, Asseng Gabriel ^a and Kana Jean Raphaël ^b

 ^a Aquaculture Department, Institute of Fisheries and Aquatic Science of Yabassi, Laboratory of Aquaculture and Demography of Fisheries Resources, University of Douala, Douala, Cameroon.
 ^b Department of Animal Science, Faculty of Agronomy and Agricultural Sciences, Laboratory of Animal Nutrition, University of Dschang, Dschang, Cameroon.

Authors' contributions

This work was carried out in collaboration among all authors. All authors read and approved the final manuscript.

Article Information

DOI: 10.9734/AJFAR/2024/v26i2732

Open Peer Review History:

This journal follows the Advanced Open Peer Review policy. Identity of the Reviewers, Editor(s) and additional Reviewers, peer review comments, different versions of the manuscript, comments of the editors, etc are available here: https://www.sdiarticle5.com/review-history/111802

Original Research Article

Received: 09/11/2023 Accepted: 15/01/2024 Published: 07/02/2024

ABSTRACT

Objective: this study on the effect of the level of incorporation of Musca domestica maggot flour on some zootechnical performances of *Cyprinus carpio* fry in unfertilized ponds.

Study design: The study took place at the Laboratory of Aquaculture and Demography of Fisheries Resources (LADRHa) in the Yabassi District, Nkam department, coastal region-Cameroon and duration 2 months.

Methodology: 375 *Cyprinus carpio* fry with an average weight of $1.73\pm0.13g$ were used. After reception and acclimatization for two days. Five food rations were formulated T₀₊ (coppens), T₀₋ without maggot flour and three other food rations T25, T30 and T35 were formulated from the basic

^{*}Corresponding author: Email: ngouanarubens@yahoo.fr;

Asian J. Fish. Aqu. Res., vol. 26, no. 2, pp. 10-19, 2024

ration T_{0-} by incorporating 25%, 30%, 35% maggot flour. The fry were distributed in 15 circular basins of 40L each and a diameter of 395mm in a completely redomized device and repeated three times, installed in an unfertilized pond of $200m^2$ fed by a water retention dam. Each happa contained 25 fry. The fry were fed manually, 02 times per day at 10% of their ichthyo biomass until the end of the experiment. Control fishing was carried out every fourteen days.

Results: The survival rate was significantly higher (p<0.05) with the T₀- treatment and low with the T₃₅ treatment. The highest average weight was recorded with the T₀₊ treatment (coppens) and the lowest with the treatment containing 35% maggot meal. Daily weight gain was high with the T₀₊ (coppens) treatment and lower with T₃₅. The specific growth rate was higher with the T₀₊ (coppens) treatment and lower with T₃₀ treatment. The consumption index was lower with the T₀₊ treatment (coppens) and higher with the T₃₅ treatment.

Conclusion: It emerges from this study that the fry of *Cyprinus carpio* nouris fed feed containing 25% of *Musca domestica* maggot meal recorded higher zootechnical performances compared to those fed feed containing 30 and 35%.

Keywords: Level of incorporation; Musca domestica flour; Cyprinus carpio fry; unfertilized pond.

1. INTRODUCTION

Faced with one of the greatest challenges of our century, namely, feeding more than 9 billion people by 2050 in a context of climate change, and financial uncertainty economic and fierce competition around natural resources with a deficit with more and more fishery products from capture fisheries [1], the development of aquaculture appears to be an imperative both for developed countries and for those in the process of developing whose undernourishment constitutes a permanent threat. Global fish production reached approximately 179 million tons in 2018, with a total first-sale value valued at US\$ 401 billion, of which 82 million tones billion) came from (US\$250 aquaculture production. Of this total, 156 million tons were used for human consumption, equivalent to an estimated annual supply of 20.5 kg per capita. The remaining 22 million tons were used for nonfood purposes, mainly to produce fishmeal and fish oil. Food insecurity is one of the major problems for many African countries [2]. In Sub-Saharan Africa, fish covers on average 22% of protein needs. In certain countries and notably in Cameroon, this offer would be close to 50% [3], [4] and [5]. Aquaculture production increased from 5213.9 tons in 2018 to 9078.2 tons in 2019, an increase of 74%. In 2019, the volume of seafood imports was 185,829 tones. This production deficit compensated by imports; created a shortfall of approximately 129968 million CFA francs in the trade balance [6]. To remedy this and thus make available to the population fishery products whose breeding conditions do not raise any suspicion, it is imperative to develop the national

fish farming sector. The development of this requires that a certain number of prerequisites be respected, namely not only the qualitative and quantitative availability of fry and broodstock, but above all the development of a sector of local production of high-performance feed at reduced cost that can meet the nutritional needs of farmed species, in particular Cyprinus carpio which is one of the fish with good aquaculture potential in Cameroon, thanks to its flesh highly appreciated by consumers, its hardiness and its rapid growth. Aquaculture feed is a major factor to consider in the cost of production. Animal waste is widely used for fish production in ponds with very convincing results. For example, in certain regions of Viet Nam, fish farming recycles nearly 77% of livestock effluent, mainly consisting of pig manure [7]. Furthermore, examples suggest that animal feed made from insect meal is comparable to that made from fish meal [8,9]. In the context of valorization of products and by-products for the production of local feed, a study was carried out on the effect of the incorporation of maggot flour from the house fly on some zootechnical performances of the Common carp.

2. MATERIALS AND METHODS

2.1 Study Zone

The study took place in the Yabassi District, Nkam Department, coastal region of Cameroon, more precisely at the Laboratory of Aquaculture and Demography of Fisheries Resources (LADRHa) of the Institute of Fisheries Sciences located between 4°20' and 4°40' of North Latitude, and 9°50' and 10°10' of East Longitude.

2.2 Biological Material

2.2.1 Cyprinus carpio fry and Musca domestica larvae meal

The present study was carried out over a period of 2 months with the aim of determining the optimum level of use of house fly flour in the local feed on some zootechnical performances (final average weight, weight gain daily, the specific growth rate, the consumption index) of Cyprinus carpio fry. 375 Cyprinus carpio fry with an average weight of 1.73±0.13g obtained in the GIC AIO fish farm in Batie were used. These carpillons, after transport in packaging in 50l drums filled 3/4 with water, were received and distributed according to the different regimes. The stocking density was twenty-five carpillons per basin.

The housefly larvae were reared locally and the breeding substrate was pig manure collected from the LADRHa pig farm, the Institute of Fisheries Sciences located. The larvae were collected, dried in an oven and analyzed before incorporation into the fry feed.

2.3 Experimental Rations

To evaluate the influence of the optimum level of incorporation of maggot meal into the local feed, an imported positive control feed T_{0+} (coppens) was purchased on the local market, four isoprotein rations at 40% protein based of local ingredients have been formulated. A negative control ration T_{0-} was formulated and three other rations were formulated from the feed T_{0-} by substituting fish meal at 25, 30 and 35% in the feed with maggot meal.

Treatment T_{0+} (coppens): fed with imported feed Coppens;

Treatment T_{0-} : fed local feed containing 0% maggot flour;

Treatment T_{25} : fish meal replaced at 25% by maggot meal;

Treatment T_{30} : fish meal replaced at 30% by maggot meal;

Treatment T_{35} : fish meal replaced at 35% by maggot meal.

Table 1. Bromatological composition of maggot flour

Chemical composition analyzed	Maggot flour (Means)		
Proteins	43,65±6,61		
Lipids	19,00±4,36		
Carbohydrates	57,60±7,59		

Ingrédients	T0-	T ₂₅	T ₃₀	T ₃₅
Fishmeal	40	30	27	24
Corn flour	10	8	8	7
Cassava flour	2	2	2	2
Maggot meal	0	25	30	35
Cotton cakes	0	0	0	0
Peanut cakes	10	10	9	8
Soya four	20	10	10	10
Palm kernel cake	0	0	0	0
Wheat four	7	2	1	0
Shellfish meal	1	1	1	1
Premix 5%*	5	5	5	5
Complexe lys-meth	3	5	5	6
Palm oil	2	2	2	2
Total	100	100	100	100
Analyzed chemical composition	of different feeds			
Proteins	39,25±6,27	40.09±6.34	39.04±6.25	40.25±6.34
Lipids	7.70±2.78	5.54±2.35	5.78±2.40	7.65±2.77
Carbohydrates	40.80±6.39	43.31±6.58	49.68±7.05	42.80±6.54
Energie (kcal/kg)	330.60±18.19	315.96±17.78	496±22.27	399.60±19.99
*Dua maine 400/. Matakalimakla awayay	0070 Kaal/Kau Omusla mus	stain 100/. Luning Di	DOV. Mathianing C	10. Calaiuma 00/.

Table 2. Percentage composition of experimental feeds

*Premix 10%; Metabolizable energy = 2078 Kcal/Kg; Crude protein = 40%; Lysine = 3.3%; Methionine = 2.40; Calcium = 8%; Phosphorus = 2.05% Once the ingredients were purchased, they were individually crushed in a mill to obtain a fine powder. The ingredients were weighed individually according to the different required proportions and mixed manually. The final product was dried and packaged in bottles.

375 *Cyprinus carpio* fry were used for 56 days and distributed in triplicate in 15 circular basins of 40L each (395mm in diameter) at a rate of 25/m and fed at 10% of their biomass twice a day (7:30 a.m. and 5:30 p.m.) with diets distributed as follows:

2.4 Experimental Design

Fifteen (15) 40L circular basins (diameter 395 mm) were installed in a 200m2 unfertilized pond fed by a water retention dam. 375 fry were distributed in triplicates in 5 treatments of 75 individuals with an average weight of 1.73±0.13g following a completely randomized design. Each replicate contained 25 fry.

2.4.1 Conduct of the test

Once the carpillons were distributed among the different treatments, they were left to acclimatize for 2 days before the start of feeding which lasted 56 consecutive days. The carpillons were fed every day at a frequency of 2 times/day (7:30 a.m. and 5:30 p.m.) at the rationing rate of 10% of the total biomass. Once every 14 days, a control fishing was carried out. For this purpose the size of the carpillons were measured using the ichthyo meter and their weight using a 1g sensitivity scale. The physicochemical parameters were recorded every day using a "Hanna" brand multiparameter.

2.5 Zootechnical Parameters and Characteristics Studied

2.5.1 Statistical analyzes

The collected data on survival, average weight, average weight gain, daily weight gain, feed efficiency, specific growth rate, were subjected to one-way analysis of variance (ANOVA). Duncan's multiple test at the 5% significance level was applied when differences existed using SPSS Version 20.0 software. (Statistical Packages of Social Sciences).

3. RESULTS

3.1 Variation of Some Physicochemical Parameters of Water

A number of water quality parameters, such as water temperature and pH were measured every 14 days during the study period.

3.2 Temperature Variation

Temperature is one of the most important factors in water that influences the growth, feed intake, reproduction, and other biological activities of aquatic organisms.

Fig. 1. shows that during the study period and regardless of the study period and time of day, temperatures vary between 26° C and 29° C. The highest temperatures (28.74°C ± 0.01 °C) were recorded at the age of 56 days and the lowest (26.5° C ± 0.09 °C) was recorded on the 28th day of the test.

3.3 pH variation

Fig. 2. shows that the pH of the water varied from 6.69 to 8.03 ± 0.01 . The highest pH was recorded at the age of 42 days in the evening and the lowest Ph (6.69 ± 0.01) was observed during the first period of 14 days in the morning.

3.4 Survival

Fig. 3. illustrates the variation in the survival rate of carpillons depending on the level of incorporation of *Musca domestica* larvae flour.

From this fig. 3, we see that the significantly higher survival rates (p 0.05) were recorded with the subjects fed the control feed without maggot flour (T0-) followed by the treatment fed the imported feed. Furthermore, the fry fed on feed containing 25%, 30%, 35% of maggot meal recorded significantly low survival rates (p 0.05) but comparable to each other.

3.5 Zootechnical Performances

Table 3. presents some growth performances of *Cyprinus carpio* fry fed on a feed formulated based on *Musca domestica* larvae flour.

Regardless of the parameter studied, the analysis of variance noted no significant difference between the treatments over the entire

trial period. However, the highest values were recorded with subjects fed imported feed (T_{0+}) followed by feed containing 25% maggot meal (T_{25}) whatever the parameter considered.

3.6 Average Weight

Fig. 4. illustrates the daily evolution of the average weight of *Cyprinus carpio* fry depending on the level of incorporation of maggot meal from the house fly *Musca domestica* into the feed.

From this figure, we observe an increasing and regular evolution of the curves of the different treatments. The curve of treatments fed with imported feed having recorded the highest value (p > 0.05) of $9.00\pm1.00g$ at 56 days of testing. The curves of the treatments fed with feed containing T₃₀; T₃₅ respectively $6.66\pm0.57g$; $6.00\pm1.00g$) of maggot flour remained below the other curves at 56 days of testing. From Fig. 5. we can observe that the incorporation of maggot meal at increasing levels into the diets of *Cyprnus carpio* fry leads to a regression in the weight of the fish.

3.7 Daily Weight Gain

Fig. 6. illustrates the evolution of the daily weight gain of *Cyprinus carpio* carpillons as a function of the level of incorporation of maggot meal from the housefly *Musca domestica* into the experimental food.

Fig. 6. shows the increasing and sawtooth evolution of all curves from 28 days until the end of the trial with a higher mean value (p > 0.05) of

 0.52 ± 0.040 g/d obtained with the treatments fed with imported feed T0+ and lower by 0.33 ± 0.10 g/d with the treatment fed with food containing 35% T35 maggot flour.

3.8 Specific Growth Rate

Fig. 7. illustrates the evolution of the specific growth rate of *Cyprinus carpio* carpillons as a function of the level of incorporation of maggot meal from the housefly *Musca domestica* into the local feed.

From 14 to 28 days, decreasing curves are observed and between 42 to 56 days. These curves become increasing with a higher myean value (p > 0.05) of 2.93±0.17 obtained with the incorporated feed T₀₊ (coppens) and lower of 2.142±0.16 with the feed containing 30% of maggot flour T₃₀.

3.9 Conversion Ratio

Fig. 8. shows the evolution of the consumption index of *Cyprinus carpio* carpillons as a function of the level of incorporation of flour from the larvae of the house fly *Musca domestica*.

From this reason we observe a regular and decreasing evolution over the entire period of the test with a higher conversion ratio with the T_{30} and T_{35} treatments where the maggot flour was incorporated at 30 and 35%. From Fig. 9. we can observe that the incorporation of maggot meal at increasing rates into the diets of *Cyprnus carpio* fry leads to an increase in the conversion ratio.

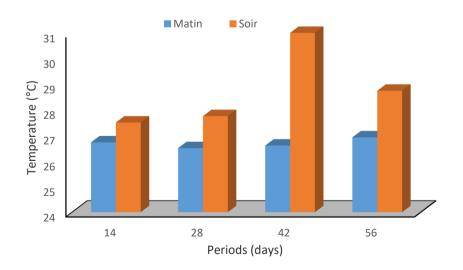


Fig. 1. Variation of temperatures depending on the study period

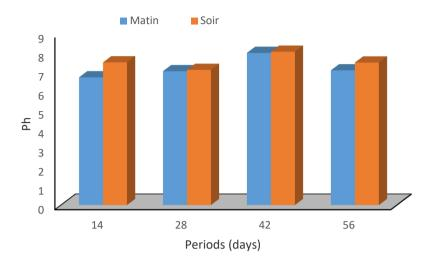


Fig. 2. Variation of Ph depending on the study period

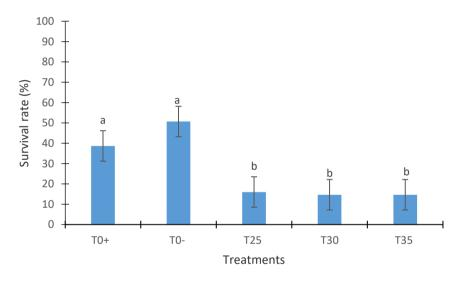


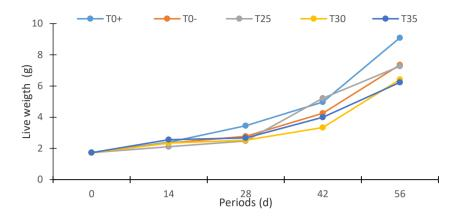
Fig. 3. Variation in the survival rate of Cyprinus carpio fry depending on the treatments (a, b): (p > 0.05), histograms with the same letter are not significantly different. T_{0-} = Feed without maggot flour; T_{25} =Feed containing 25% maggot flour; T_{30} =Feed containing 30% maggot meal; T_{35} =Feed containing 35% of d=day maggot meal

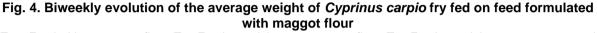
 Table 3. Effect of the rate of incorporation of Musca domestica larvae into feed on some zootechnical performances of Cyprinus carpio fry

Paramètre	T ₀₊	T0-	T ₂₅	T ₃₀	T ₃₅	Р
IW	1.73±0.13	1.73±0.13	1.73±0.13	1.73±0.13	1.73±0.13	
SR	38.66±18.16 ^a	50.66±6.11 ^a	16.00±8.00 ^b	14.66±6.11 ^b	14.66±6.11 ^b	0.020
AW	9.00±1.00	7.33±0.57	7.66±1.52	6.66±0.57	6.00±1.00	0.390
AWG	7.33±0.57	5.33±0.57	5.66±1.52	4.66±0.57	4.66±1.52	0.630
DWG	0.52±0.040	0.38±0.040	0.40±0.10	0.33±0.40	0.33±0.10	0.630
FCR	1.00±00	2.00±00	1.33±0.57	2.33±0.57	2.33±0.57	0.130
SGR	2.93±0.17	2.52±0.18	2.76±0.39	2.14±0.16	2.33±0.41	0.460

(a, b): p< 0.05, values with different letters on the same line are significantly different

IW=Initial Weight; SR=Survival Rate; AWG=Average Weight; AWG=Average Weight Gain; DWG=Daily Weight Gain; FCR = Feed conversion ratio; SGR= specific growth rate; T_{0} = Feed without maggot flour; T_{25} =Feed containing 25% maggot flour; T_{30} =Feed containing 30% maggot meal; T_{35} =Feed containing 35% of d=day maggot meal; p=probability





 T_{0-} = Feed without maggot flour; T_{25} =Feed containing 25% maggot flour; T_{30} =Feed containing 30% maggot meal; T_{35} =Feed containing 35% of d=day maggot meal

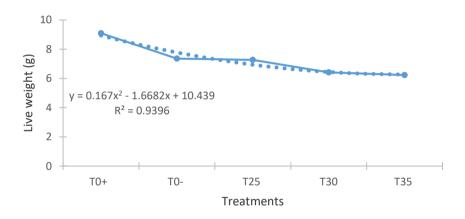


Fig. 5. Regression of live weight according to the rate of incorporation of maggot meal into the feed of *Cyprnus carpio* fry

 T_{0-} = Feed without maggot flour; T_{25} =Feed containing 25% maggot flour; T_{30} =Feed containing 30% maggot meal; T_{35} =Feed containing 35% of d=day maggot meal

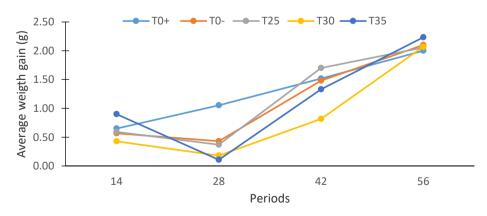


Fig. 6. Evolution of daily weight gain as a function of time T_{0-} = Feed without maggot flour; T_{25} =Feed containing 25% maggot flour; T_{30} =Feed containing 30% maggot meal; T_{35} =Feed containing 35% of d=day maggot meal

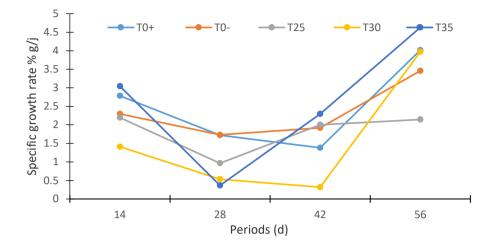


Fig. 7. Periodic evolution of the specific growth rate of *Cyprinus carpio* fry fed with local feed formulated with maggot flour

 T_{0-} = Feed without maggot flour; T_{25} =Feed containing 25% maggot flour; T_{30} =Feed containing 30% maggot meal; T_{35} =Feed containing 35% of d=day maggot meal

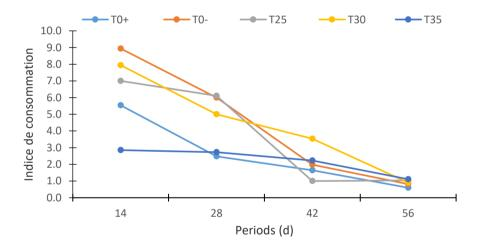
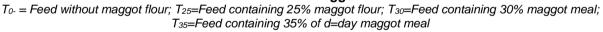


Fig. 8. Periodic evolution of the consumption index of *Cyprinus carpio* fry fed with local feed formulated with maggot flour



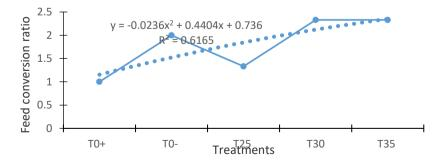


Fig. 9. Regression of the conversion ratio according to the rate of incorporation of maggot flour into the feed of *Cyprnus carpio* fry

 T_{0-} = Feed without maggot flour; T_{25} =Feed containing 25% maggot flour; T_{30} =Feed containing 30% maggot meal; T_{35} =Feed containing 35% of d=day maggot meal

4. DISCUSSION

The survival rates recorded vary between 14.66±6.11 to 50.66±6.11% depending on the level of incorporation of maggot flour and in comparison with Coppens. These values are lower than 69.85 - 70.15% reported by [10] in Cvprinus carpio larvae of 0.001 - 1.9g fed on zooplankton and 71 - 87% obtained by [11] in larvae of 0.001g of Cyprinus carpio fed with liver and yeast feed for 36 days. They are also lower than 96.29-100% reported by [12] on juvenile weighing carpio 13.68q. Cyprinus The differences in mortality observed here would be due to exogenous factors (physico-chemical characteristics, overnutrition) polluting the living environment (clogging of basins).

Average weights are between: 9.00±1.00 and 6.00±1.00g. These values are lower than 30.60g obtained by [10] in the larvae of Cyprinus carpio with an initial average weight of 0.001 - 1.9g fed on zooplankton and 70.38g recorded by [13] in the juveniles of Cyprinus carpio of 29, 6-32.4g fed a local feed made from African snail meat. (9.00 ± 1.00) However. these results and 6.00±1.00g) are higher than 1.16-8.34g found by [11] in larvae of the same species Cyprinus carpio fed on a local feed at liver and yeast base. This difference in values would be linked to the growth stage of Cyprinus carpio, to physicochemical factors as well as to the quality of the formulated feed. Likewise, these results are lower than those recorded by [14] in the use of food excrement from larvae of the black soldier fly, Hermetia illucens, in the diets of hybrid tilapia (Nil x Mozambique, Oreocromis niloticus x O. mozambigue) which improves growth and resistance to bacterial diseases. The difference observed was related to the species.

Daily weight gains vary between 0.33 ± 0.10 to 0.52 ± 0.040 g/day. These values are lower than 0.61 - 1.20g/d and 1.12-1.20g/d reported by [10] and [14] in *Cyprinus carpio* larvae fed for 45 days with the types of feed. These results are lower than 2.63-3.03 g/d obtained by [14]. Likewise in 10.1 g fry of the same species. The differences in growth observed at the end of the trial between these treatments would come from the species and its size, the feed used, and the rearing conditions.

The specific growth rates obtained are between 2.14 ± 0.16 to $2.93\pm0.17\%$ g/d. These results (2.14 ± 0.16 to $2.93\pm0.17\%$ g/d) are higher than 0.56%/d as reported by [10] in larvae weighing

0.001g fed with zooplankton. Nevertheless, these specific growth rates $(2.14\pm0.16$ to $2.93\pm0.17\%$ g/d) corroborate those obtained (2,792.92%g/d) by [12] in fry of 13 .68g fed with a food based on black soldier fly larvae flour. These differences in values could be linked to the species, weight, feed, stocking density, breeding infrastructure.

The conversion ratio vary between 1.00±00 and 2.33±0.57. These values (1.00 ± 00) and 2.33±0.57) corroborate with those reported (1.55-1.7) by [10]. However, these results values (1.00±00 and 2.33±0.57) are significantly lower than those reported (1.44-2.53) by [12], fed with a feed based on corn flour. larvae of the black soldier fly. This slight difference would be linked to the culture medium of the house fly larvae, to endogenous factors (the origin, strain, size, sex and age of the fry used) and exogenous (the quality of the feed and the physicochemical parameters of water).

5. CONCLUSION

At the end of this study on the effect of the level of incorporation of *Musca domestica* maggot flour on some zootechnical performances of *Cyprinus carpio* fry in unfertilized ponds shows that the feed containing 25% of the flour of the larvae of *Musca domestica* generated the zootechnical performances closest to the control batches over the entire study period.

COMPETING INTERESTS

Authors have declared that no competing interests exist.

REFERENCES

- 1. FAO. State of world fisheries and aquaculture. Rome. 2016;227p.
- 2. Nathanael H, Jolly CM. Evaluation of small-scale aquaculture with intra-rural household trade as an alternative enterprise for limited resource farmers: the case of Rwanda; 1998.
- 3. FAO. Safety evaluation of certain food additives and contaminants expert committee on food additives. Meeting, World Health Organization; 2008.
- 4. FAO. First global guidelines for aquaculture certification. The first global guidelines for aquaculture certification were adopted by the FAO subcommittee on aquaculture. Representatives from

more than 50 countries attended the subcommittee meeting which represents the only intergovernmental body responsible for aquaculture development; 2010.

- 5. Brummet Randall E, Jérome Lazard, John Moehl. African aquaculture: Realizing the potential. 2008;33(5):371-385.
- 6. FAO. The global situation of fisheries and aquaculture. Rome. 2018;26.
- Mikolasek O, Barlet B, Chia E, Pouomogne V, Tomedi Eyango Tabi M. Development of small commercial fish farming in Cameroon: action research in partnership. Cah Agri. 2009;18(2-3): 270-276. DOI: 10.1684/agr.2009.0277
- 8. FAO. Edible insects: Perspectives for food security and animal feed. FAO Forestry Study. Rome. 2014;171:224p.
- 9. Zhou Z, Liu S, Hb Yu. Effect of replacing dietary fish meal with black soldier fly larvae meal on growth and fatty acid composition of jian carp (*Cyprinus carpio*

var.jian). Aquaculture Nutrition. 2017;24:45-50

- Guerrin G. Valorization of zooplankton produced in lagoon ponds as a basis for feeding larvae and juveniles of cyprinids, bull. Fr. fish fishing. 1988;311:113-125.
- 11. Charlon N, Durante A, Bergot P. Artificial feeding of carp (*Cyprinus carpio* L.) larvae. Science direct. 1986;54:83-88.
- 12. Xinxin. Aquaculture Nutrition. 26, pp432-443.
- 13. Suresh V. Giant African snail meat as dietary animal protein source for common carp (*Cyprinus carpio var. Communis linn.*). Researchgate. 2007;54:203-210.
- Yildirim-Aksoya M, Eljacka R, Schrimsher C, Beck BH. Use of dietary frass from black soldier fly larvae, Hermetia illucens, in hybrid tilapia (*Nile x Mozambique*, *Oreocromis niloticus x* O. *mozambique*) diets improves growth and resistance to bacterial diseases. Aquac. Rep. 2020;17.

© 2024 Ngouana et al.; This is an Open Access article distributed under the terms of the Creative Commons Attribution License (http://creativecommons.org/licenses/by/4.0), which permits unrestricted use, distribution, and reproduction in any medium, provided the original work is properly cited.

Peer-review history: The peer review history for this paper can be accessed here: https://www.sdiarticle5.com/review-history/111802