

International Journal of Plant & Soil Science

34(23): 1093-1104, 2022; Article no.IJPSS.93511 ISSN: 2320-7035

Impact of Weed Management Practices on the Weed Dynamics, Nutrient Uptake Pattern of Weeds and Direct Seeded Rice

Kommireddy Poojitha ^{a*}, K. N. Kalyana Murthy ^a, M. T. Sanjay ^a and G. N. Dhanapal ^a

^a Department of Agronomy, College of Agriculture, UAS, GKVK, Bengaluru-560065, India.

Authors' contributions

This work was carried out in collaboration among all authors. All authors read and approved the final manuscript.

Article Information

DOI: 10.9734/IJPSS/2022/v34i232521

Open Peer Review History:

This journal follows the Advanced Open Peer Review policy. Identity of the Reviewers, Editor(s) and additional Reviewers, peer review comments, different versions of the manuscript, comments of the editors, etc are available here: https://www.sdiarticle5.com/review-history/93511

Original Research Article

Received 02 September 2022 Accepted 05 November 2022 Published 09 November 2022

ABSTRACT

Herbicide based weed management is the emerging and effective method for controlling the weed flora of direct seeded rice. Weed growth often has an impact on crop development by interfering with plant nutrients. A two-year weed experiment with twelve treatments was set up at the University of Agricultural Sciences in Bangalore, Karnataka, India to know the effect of weed management practices on weed and nutrient dynamics in direct seeded rice. Significantly lower total weed density and biomass was observed with bispyribac sodium 10 SC 40 g a.i. ha¹ as post emergence which recorded statistically at par values with bensulfuron methyl + pretilachlor 6.6 GR 660 g a.i. ha⁻¹ as pre-emergence during both the years of study. The allelochemicals used in the study performed well over unweeded control but it was far less when compared with chemical herbicides. Nutrient uptake by the direct seeded rice (82.17, 31.76 and 68.83 kg ha⁻¹ NPK in 2020 and 89.38, 38.84 and 75.62 ha⁻¹ NPK in 2021, respectively) and grain yield (4.98 t ha⁻¹ in 2020 and 4.99 t ha⁻¹ in 2021, respectively) was also reported to be higher with bispyribac sodium 10 SC 40 g a.i. ha⁻¹ as post emergence which was on par with bensulfuron methyl + pretilachlor 6.6 GR 660 g a.i. ha⁻¹ as pre-emergence. As the nutrient uptake by the crop and weeds are negatively correlated, the same treatments have recorded lower nutrient removal by the weeds. Higher weed biomass and rapid nutrient removal by weeds had resulted in poor soil nutritional status in unweeded control compared to all other treatments. Application of bispyribac sodium 10 SC 40 g a.i. ha⁻¹ as post emergence or bensulfuron methyl + pretilachlor 6.6 GR 660 g a.i. ha⁻¹ as pre-emergence were considered to be best management practices for weed management under direct seeded rice.

Keywords: Weed management; herbicides; direct seeded rice; nutrient uptake.

1. INTRODUCTION

Rice (Oryza sativa L.) is one of the most important food crops, providing a staple diet for more than half of the global population. It is a semi-aquatic annual grass native to tropical Asia. It occupies an enviable leading place among all the food crops cultivated around the world and is cultivated on an area of 166.57 million hectares with a production of 513.67 million tonnes and productivity of 4.60 t ha⁻¹. After China, India is the second largest producer and consumer of rice. In India, rice is cultivated on an area of 47 million hectares with a total production of 129.66 million tonnes and a productivity of 4.14 t ha⁻¹ during 2021-22 [1]. Rice is the most important source of food in India, providing 43 per cent of the calorie requirements for more than two-thirds of the population [2] and 55 per cent of cereal production in the country.

Rice production systems are undergoing a shift from transplanting to direct seeding [3]. Direct seeded rice saves water and labour by avoiding puddling, nursery management and transplanting [4]. It also improves soil structure, reduces areenhouse gas emission, and early crop harvesting facilitating timelv sowing of succeeding crops [5]. The establishment of rice crop through dry direct seeding technique is not only simple to use but also has been found effective in sustaining the production of rice.

The popularity of direct seeded rice (DSR) has been increasing under the present context of water and labour scarcity and in the state of Punjab during 2020, adoption of DSR has increased to 5.19 lakh hectares and it resulted in saving of Rs. 10,000 to 12,500 ha⁻¹, which adds up to roughly a saving between Rs 500 to 600 crores cumulatively. Also, there is around 30 per cent water saving on 5.19 lakh hectares paddy area [6].

The major problem in the success of directseeded rice in the tropical countries is that of heavy weed infestation due to successive emergence of weeds and crop at the same time [7]. Weeds pose a major threat in DSR by competing for nutrients, light, space and moisture with the crop right from the time of emergence and throughout the growing season.

Herbicides are considered to be the most extensively used pesticides globally. With the introduction of herbicides in 19th century, weed control has become less of a chore and more energy efficient. Because of their cost and time effectiveness, chemical weed control has become the most widely used weed control tool all over the world. Over-reliance on herbicide weed control has many deleterious effects like herbicide residue build up, soil pollution, decline in soil microbial activity and herbicide resistance. In order to reduce the adverse effects of the chemical herbicides, another group of weed control was gaining importance *i.e.*, allelopathy.

Allelopathy was originally understood to be the biochemical interactions between all types of plants, including the microbes that are normally categorised as part of the plant kingdom [8]. Since that time, the phrase has undergone a number of changes, and it is presently defined as any direct or indirect negative or positive impact caused by one plant on another by the synthesis of chemical substances that escape into the environment [9]. Allelopathy is any process involving secondary metabolites produced by plants, algae, bacteria, and fungi that affects the growth and development of agricultural and biological systems, according to the International Allelopathy Society. This concept takes into account all biochemical interactions between living things, such as plants, algae, bacteria, and fungi, as well as their surroundings [10]. In recent vears, the allelochemicals extracted from different plant materials are being used as bioherbicides and it has been an effective tool in combating the adverse effects of toxic manufactured chemical herbicides.

Weeds are the silent robbers and interfere with the nutrient uptake by the crop. Hence, it becomes necessary to understand the nutrient uptake pattern of crop in relation to the weed density. Keeping all these points in view, the present investigation is planned to analyze the weed and nutrient dynamics under different weed management practices in direct seeded rice.

2. MATERIALS AND METHODS

A two year (2020 and 2021) field study was conducted in red sandy loam soils of Zonal Agricultural Research Station (ZARS), Gandhi Krishi Vignana Kendra (GKVK), University of Agricultural Sciences, Bengaluru, Karnataka, India (12° 58' N, 77° 33' E). The soil moisture content at field capacity was 19.23 per cent with a bulk density of 1.44 g cc⁻¹. The other physicochemical properties of the soil were mentioned in Table 1.

The experimental design was randomized complete block design with twelve treatments and three replications. It includes seven herbicide treatments (T1: Bensulfuron methyl + Pretilachlor 6.6 G 660 g a.i. ha¹ as preemergence; T2: Pyrazosulfuron ethyl 10 WP 40 g a.i. ha⁻¹ as pre-emergence; T₃: Oxadiargyl 80 WP 100 g a.i. ha⁻¹ pre-emergence; T₄: Bispyribac sodium 10 SC 40 g a.i. ha⁻¹ as post emergence; T₅: Quizolofop-p-ethyl 15 EC 37.5 g a.i. ha⁻¹ as post emergence; T₆: Cyhalofop-p-butyl 10 EC 100 g a.i. ha⁻¹ as post emergence; T₇: Metamifop 10 EC 100 g a.i. ha⁻¹ as post emergence), three allelochemical treatments (T₈: Leucas aspera plant extract; T₉: Eucalyptus leaf extract; T₁₀: Hyptis saveolensis plant extract), hand weeding (T₁₁: Hand weeding at 20 and 40 DAS) and T₁₂: Unweeded control. The herbicides were applied using spray volume of 750 L ha-1 for preemergence and 500 L ha⁻¹ for post emergence with knapsack sprayer having flood jet nozzle. The aqueous allelochemical plant extracts were applied at 10 % w/v as post emergence application.

In both the years, 10 t of FYM was applied before sowing. Seeds of aerobic rice variety '*MAS 946-*1' (Sharada) released from University of Agricultural Sciences, Bengaluru were line sown with 30 cm space between the lines and the recommended dose of fertilizer *i.e.*, 100-50-50 kg of N, P_2O_5 and K_2O were applied with entire P and K as basal and nitrogen applied in three equal splits.

Weed densities were estimated by taking two 0.25 m^2 quadrate samples at random locations within each plot and then they were converted into weeds per m². For weed biomass estimation all the weeds existing in 0.25 m^2 quadrant sample of each plot were cut to the soil surface level, placed in paper bags and dried in a hot air oven at 60 °C until a constant dry weight was

recorded and the final dry weight was converted to g m⁻². The data pertaining to weed was transformed before subjecting to ANOVA [14].

After the harvest, the nutrient content in soil were analyzed for N, P and K. For analyzing nutrient content in plant samples, the crop and weed samples collected at harvest were dried at 60°C in a hot air oven and powdered to a fine level and then the samples are subjected to digestion by di-acid (PK) and tri acid mixture (N) followed by nutrient estimation. The total N, P and K uptake by the crop and weeds were calculated by using the following formula:

Nutrient uptake (kg ha-1) = (Nutrient concentration (%) × Weight of dry matter (kg ha-1) / 100)

All the data were analyzed and the results are presented and discussed at a probability level of 5%.

3. RESULTS AND DISCUSSION

3.1 Weed Species

Results revealed that monocots dominated in the weed density followed by dicots and sedges. *Cyperus rotundus, Eleusine indica, Echinochloa colona, Panicum repens* and *Digitaria sanguinalis* dominated in both the years of investigation (Figs 1a & b). No much difference was observed with respect to weed species composition in both the years of investigation.

3.2 Weed Density and Biomass

Herbicides and allelochemicals used in the current investigation differed in their ability to control weeds (Table 2). However, significantly lower total weed density and biomass was recorded with bispyribac sodium 10 SC 40 g a.i. ha⁻¹ as post emergence which was statistically at par with bensulfuron methyl + pretilachlor 6.6 GR 660 g a.i. ha⁻¹ as pre-emergence during both the years of study. All the herbicide treatments including allelochemical treatments significantly lowered the weed density and biomass when compared to unweeded control. Among the allelochemical treatments, Eucalyptus leaf extract recorded lower total weed density and biomass comparatively over Leucas aspera and Hyptis suaveolens plant extract.

| SI. No. | Particulars | Values obtained | Reference |
|--------------|--|-----------------|---|
| Physical pro | perties | | |
| 1 | Coarse sand (%) | 33.3 | International pipette method |
| 2 | Fine sand (%) | 31.6 | [11] |
| 3 | Silt (%) | 6.9 | |
| 4 | Clay (%) | 28.2 | |
| 5 | Textural class | Red Sandy loam | |
| Chemical co | mposition | | |
| 1 | Soil pH (1:2.5 soil water suspension) | 6.20 (Acidic) | Potentiometric method [12] |
| 2 | Electrical conductivity (dS m ⁻¹) | 0.35 (Normal) | Conductometric method [12] |
| 3 | Organic carbon (%) | 0.41 (Low) | Walkely and Black wet oxidation method [12] |
| 4 | Available nitrogen (kg ha ⁻¹) | 261.7 (Low) | Alkaline potassium permanganate method [13] |
| 5 | Available phosphorus $(P_2O_5 \text{ kg ha}^{-1})$ | 34.62 (Medium) | Bray's method [12] |
| 6 | Available potassium (K_2O kg ha ⁻¹) | 268.3 (Medium) | Flame photometer method [12] |

Table 1. Physico-chemical properties of soil in the experimental site

Table 2. Effect of weed management practices on total weed density and weed biomass at 45 DAS in direct seeded rice in 2020 and 2021

| Treatments | Weed de | ensity (no. m ⁻²) | Weed biomass (g m ⁻²) | | |
|---|-------------|-------------------------------|-----------------------------------|------------|--|
| | 2020 | 2021 | 2020 | 2021 | |
| T_1 : Bensulfuron methyl + pretilachlor 6.6 GR 660 g a.i. ha ⁻¹ as pre-emergence | 1.36(20.7) | 1.30(17.9) | 0.96(7.2) | 0.94(6.7) | |
| T ₂ : Pyrazosulfuron ethyl 10 WP 40 g a.i. ha ⁻¹ as pre-emergence | 1.46(26.7) | 1.37(21.3) | 1.06(9.4) | 1.03(8.6) | |
| T ₃ : Oxadiargyl 80 WP 100 g a.i. ha ⁻¹ pre-emergence | 1.50(29.5) | 1.43(24.7) | 1.18(13.1) | 1.06(9.4) | |
| T ₄ : Bispyribac sodium 10 SC 40 g a.i. ha ⁻¹ as post emergence | 1.31(18.6) | 1.26(16.0) | 0.87(5.3) | 0.83(4.8) | |
| T_5 : Quizalofop-p-ethyl 5 EC 37.5 g a.i. ha ⁻¹ as post emergence | 1.67(45.2) | 1.66(43.4) | 1.63(40.6) | 1.52(30.9) | |
| T ₆ : Cyhalofop-p-butyl 10 EC 100 g a.i. ha ⁻¹ as post emergence | 1.63(40.6) | 1.58(35.9) | 1.53(31.7) | 1.48(28.4) | |
| T ₇ : Metamifop 10 EC 100 g a.i. ha ⁻¹ as post emergence | 1.60(37.9) | 1.58(35.9) | 1.52(31.0) | 1.48(28.3) | |
| T ₈ : Leucas aspera plant extract | 1.81(63.3) | 1.77(57.1) | 1.65(43.1) | 1.58(36.2) | |
| T ₉ : <i>Eucalyptus</i> leaf extract | 1.75(53.9) | 1.71(49.2) | 1.61(38.5) | 1.48(28.5) | |
| T ₁₀ : Hyptis suaveolens plant extract | 1.77(57.3) | 1.74(53.2) | 1.62(39.6) | 1.54(32.4) | |
| T ₁₁ : Hand weeding at 20 and 40 DAS | 0.61(2.1) | 0.53(1.4) | 0.37(0.4) | 0.37(0.3) | |
| T ₁₂ : Unweeded control | 2.02(101.9) | 1.98(94.0) | 2.04(106.5) | 1.99(96.8) | |
| C.D. (p=0.05) | 0.13 | 0.10 | 0.16 | 0.18 | |

Data within the parentheses are original values; Transformed values - $\# = \log (x+2)$

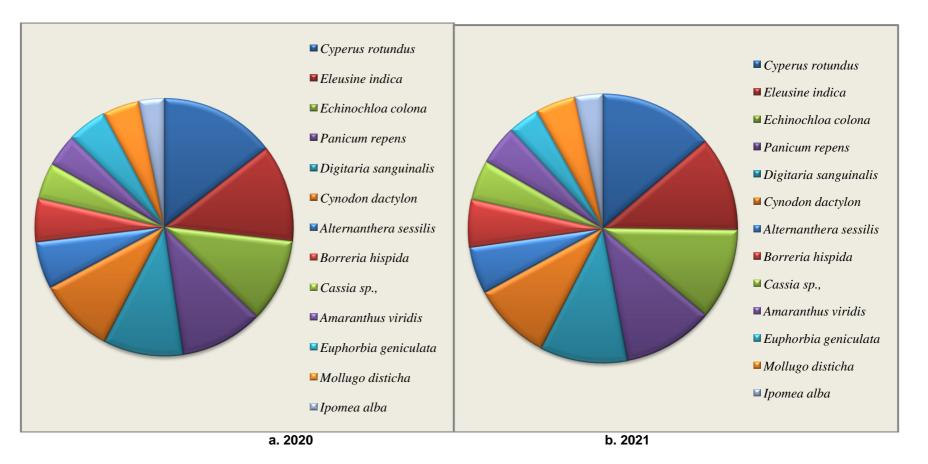


Fig. 1. Weed species composition of the experimental field during a. 2020 and b. 2021

Total weed density and biomass is a result of summation of grasses, broad leaf weeds and sedges. In order to record lower total weed density and biomass, all the categories of weeds should record lower respective values and any herbicide which targets all the three categories of weeds will undoubtedly record lower total weed density and biomass. In line with this, herbicide bispyribac sodium and bensulfuron methyl + pretilachlor were reported to control all the categories of weeds viz., grasses, broad leaf weeds and sedges. Because of this broad spectrum weed control the respective treatments have recorded lower total weed density and biomass [15,16]. Highest weed density and biomass in unweeded control is due to uninterrupted and luxurious growth of weeds assisted by the absence of effective weed management practice [17].

3.3 Nutrient Uptake by the Crop and Grain Yield

The nutrient uptake by the crop and yield differed significantly due to application of different herbicides and allelochemicals (Table 3). Among herbicide treatments, nutrient uptake by the direct seeded rice (82.17, 31.76 and 68.83 kg ha ¹ NPK in 2020 and 89.38, 38.84 and 75.62 ha⁻¹ NPK in 2021, respectively) and grain yield (4.98 t ha⁻¹ in 2020 and 4.99 t ha⁻¹ in 2021, respectively) was higher with bispyribac sodium 10 SC 40 g a.i. ha⁻¹ as post emergence which was on par with bensulfuron methyl + pretilachlor 6.6 GR 660 g a.i. ha⁻¹ as pre-emergence. Eucalyptus leaf extract also recorded a fair nutrient uptake and grain yield among the allelochemical treatments and all treatments were significantly superior over unweeded control.

The nutrient uptake by the crop is affected by so many factors among which crop weed competition plays a crucial role and among different rice growing ecosystems, weeds pose a greater threat in direct seeded rice. The weed biomass had a highly significant negative correlation with the nutrient uptake by the direct seeded rice in both the years (Figs. 2 a & b) which implies that there is a proportional decrease in the nutrient uptake by the direct seeded rice with increase in weed biomass. The vield of any crop is directly linked with the nutrient uptake and relationship is directly proportional. Hence, the treatment bispyribac sodium 10 SC 40 g a.i. ha¹ as post emergence which recorded lower total weed density and biomass has reported higher nutrient uptake and

grain yield. Moreover, absence of weeds will always provide favorable conditions for the crop to grow well and absorb more nutrients through minimum competition thereby offering less scope for the robbery of nutrients by weeds ultimately resulting in higher grain production [18,19]. The aqueous allelochemical plant extracts were not as effective as manufactured chemical herbicides but their performance was still appreciable as reflected in the significantly higher grain yields when compared with control.

3.4 Nutrient Removal by Weeds

The treatment bispyribac sodium 10 SC 40 g a.i. ha⁻¹ as post emergence which recorded higher uptake of nutrients by the crop has recorded lower nutrient (nitrogen, phosphorus and potassium) removal by the weeds (24.30, 9.04 and 22.70 kg ha⁻¹ NPK in 2020 and 22.99, 7.18 and 21.37 kg ha⁻¹ NPK in 2021, respectively) followed by bensulfuron methyl + pretilachlor 6.6 GR 660 g a.i. ha⁻¹ as pre-emergence and pyrazosulfuron ethyl 10 WP 40 g a.i. ha⁻¹ as preemergence (Table 4). The highest nutrient removal by the weeds was recorded under unweeded control (93.31, 39.40 and 85.75 kg ha NPK in 2020 and 89.36, 37.42 and 78.82 kg ha 1 NPK in 2021, respectively) and the same treatment has recorded lowest nutrient uptake by the direct seeded rice. There is inverse relationship between the nutrient uptake by the crop and nutrient removal by the weeds.

Weeds have competitive advantage over direct seeded rice with higher growth rate and ecological hardiness. The pattern of nutrient removal by weeds revealed that nutrient removal by weeds was minimized wherever efficient weed control was feasible, and the loss of nutrients due to weeds varied with weed intensity and biomass production. There is strong positive correlation between the weed biomass and nutrient removal by the weeds (Figs 3 a & b). In unweeded control absence of effective weed management practices allowed the weeds to utilize the available growth resources to the fullest extent leading to uptake of more nutrients from the soil [18, 19].

3.5 Soil Nutritional Status

Post-harvest nutrient status of the soil differed significantly due to the different weed management practices. The soil available nitrogen, phosphorus and potassium were greater in bispyribac sodium 10 SC 40 g a.i. ha⁻¹

| Treatments | Nutrient uptake (kg ha ⁻¹) | | | | | | | Grain yield | |
|--|--|-------|------------|-------|-----------|-------|-----------------------|-------------|--|
| | Nitrogen | | Phosphorus | | Potassium | | (t ha ⁻¹) | | |
| | 2020 | 2021 | 2020 | 2021 | 2020 | 2021 | 2020 | 2021 | |
| T ₁ : Bensulfuron methyl + pretilachlor 6.6 GR 660 g a.i. ha ⁻¹ as pre-emergence | 78.67 | 85.48 | 30.20 | 37.24 | 67.83 | 73.61 | 4.79 | 4.94 | |
| T ₂ : Pyrazosulfuron ethyl 10 WP 40 g a.i. ha ⁻¹ as pre-emergence | 76.02 | 79.35 | 28.13 | 33.42 | 64.14 | 69.84 | 4.65 | 4.85 | |
| T ₃ : Oxadiargyl 80 WP 100 g a.i. ha ⁻¹ pre-emergence | 68.98 | 72.99 | 26.38 | 28.85 | 60.66 | 67.00 | 4.43 | 4.62 | |
| T ₄ : Bispyribac sodium 10 SC 40 g a.i. ha ⁻¹ as post emergence | 82.17 | 89.38 | 31.76 | 38.84 | 68.83 | 75.62 | 4.98 | 4.99 | |
| T₅: Quizalofop-p-ethyl 5 EC 37.5 g a.i. ha ⁻¹ as post emergence | 57.99 | 62.76 | 21.96 | 26.67 | 53.23 | 62.12 | 3.76 | 3.88 | |
| T ₆ : Cyhalofop-p-butyl 10 EC 100 g a.i. ha ⁻¹ as post emergence | 59.26 | 64.17 | 22.56 | 27.34 | 57.24 | 64.83 | 3.83 | 3.91 | |
| T ₇ : Metamifop 10 EC 100 g a.i. ha ⁻¹ as post emergence | 61.06 | 66.01 | 23.05 | 27.94 | 59.00 | 65.09 | 4.15 | 4.28 | |
| T ₈ : Leucas aspera plant extract | 52.81 | 57.03 | 20.00 | 24.36 | 46.01 | 53.88 | 2.07 | 2.21 | |
| T ₉ : <i>Eucalyptus</i> leaf extract | 56.61 | 61.19 | 21.30 | 26.06 | 51.23 | 60.31 | 3.30 | 3.67 | |
| T ₁₀ : <i>Hyptis suaveolens</i> plant extract | 53.91 | 58.22 | 20.57 | 25.13 | 48.27 | 56.50 | 2.63 | 3.04 | |
| T ₁₁ : Hand weeding at 20 and 40 DAS | 85.35 | 90.59 | 32.60 | 39.74 | 71.39 | 77.49 | 5.06 | 5.21 | |
| T ₁₂ : Unweeded control | 24.27 | 26.24 | 7.91 | 9.69 | 20.53 | 24.59 | 0.67 | 0.70 | |
| C.D. (p=0.05) | 8.28 | 11.63 | 3.77 | 4.43 | 5.90 | 7.45 | 0.40 | 0.32 | |

| Table 3. Nutrient uptake and grain yield of direct seeded rice as influenced by the different weed managem | ent practices |
|--|---------------|
|--|---------------|

Table 4. Nutrient removal by the weeds as influenced by the different weed management practices

| Treatments | Nutrient removal (kg ha ⁻¹) | | | | | | | |
|--|---|-------|------------|-------|-----------|-------|--|--|
| | Nitrogen | | Phosphorus | | Potassium | | | |
| | 2020 | 2021 | 2020 | 2021 | 2020 | 2021 | | |
| T ₁ : Bensulfuron methyl + pretilachlor 6.6 GR 660 g a.i. ha ⁻¹ as pre-emergence | 25.67 | 24.34 | 9.50 | 7.95 | 25.32 | 23.02 | | |
| T ₂ : Pyrazosulfuron ethyl 10 WP 40 g a.i. ha ⁻¹ as pre-emergence | 32.79 | 30.98 | 12.67 | 9.67 | 30.01 | 28.2 | | |
| T₃: Oxadiargyl 80 WP 100 g a.i. ha ¹ pre-emergence | 36.15 | 34.11 | 14.17 | 10.95 | 33.46 | 31.43 | | |
| T ₄ : Bispyribac sodium 10 SC 40 g a.i. ha ⁻¹ as post emergence | 24.30 | 22.99 | 9.04 | 7.18 | 22.70 | 21.37 | | |
| T ₅ : Quizalofop-p-ethyl 5 EC 37.5 g a.i. ha ⁻¹ as post emergence | 49.82 | 46.86 | 19.26 | 16.16 | 47.48 | 44.53 | | |
| T ₆ : Cyhalofop-p-butyl 10 EC 100 g a.i. ha ⁻¹ as post emergence | 47.09 | 44.31 | 17.04 | 15.12 | 44.68 | 41.92 | | |
| T ₇ : Metamifop 10 EC 100 g a.i. ha ⁻¹ as post emergence | 41.29 | 38.91 | 16.46 | 12.91 | 38.73 | 36.36 | | |
| T ₈ : <i>Leucas aspera</i> plant extract | 56.99 | 53.55 | 23.46 | 18.90 | 54.84 | 51.42 | | |
| T ₉ : Eucalyptus leaf extract | 50.80 | 47.78 | 19.70 | 16.54 | 48.49 | 45.48 | | |
| T ₁₀ : <i>Hyptis suaveolens</i> plant extract | 52.44 | 48.37 | 20.98 | 16.78 | 49.14 | 46.09 | | |
| T ₁₁ : Hand weeding at 20 and 40 DAS | 22.23 | 20.99 | 8.86 | 6.40 | 21.22 | 19.59 | | |
| T ₁₂ : Unweeded control | 93.31 | 89.36 | 39.40 | 37.42 | 85.75 | 78.82 | | |
| C.D. (p=0.05) | 8.65 | 9.20 | 3.67 | 2.77 | 8.58 | 6.83 | | |

| Treatments | Soil available nutrients (kg ha ⁻¹) | | | | | | | |
|---|---|--------|------------|-------|-----------|--------|--|--|
| | Nitrogen | | Phosphorus | | Potassium | | | |
| | 2020 | 2021 | 2020 | 2021 | 2020 | 2021 | | |
| T_1 : Bensulfuron methyl + pretilachlor 6.6 GR 660 g a.i. ha ⁻¹ as pre-emergence | 230.23 | 236.72 | 28.62 | 30.70 | 213.95 | 226.12 | | |
| T ₂ : Pyrazosulfuron ethyl 10 WP 40 g a.i. ha ⁻¹ as pre-emergence | 227.74 | 231.08 | 26.66 | 28.60 | 211.78 | 222.12 | | |
| T_3 : Oxadiargyl 80 WP 100 g a.i. ha ⁻¹ pre-emergence | 222.51 | 230.35 | 26.15 | 28.06 | 209.23 | 221.06 | | |
| T ₄ : Bispyribac sodium 10 SC 40 g a.i. ha ⁻¹ as post emergence | 231.71 | 241.66 | 29.68 | 31.85 | 219.75 | 229.78 | | |
| T ₅ : Quizalofop-p-ethyl 5 EC 37.5 g a.i. ha ⁻¹ as post emergence | 215.80 | 226.15 | 23.45 | 25.16 | 205.34 | 216.21 | | |
| T ₆ : Cyhalofop-p-butyl 10 EC 100 g a.i. ha ⁻¹ as post emergence | 218.00 | 228.51 | 24.61 | 26.41 | 206.92 | 217.91 | | |
| T ₇ : Metamifop 10 EC 100 g a.i. ha ⁻¹ as post emergence | 221.15 | 228.90 | 25.26 | 27.10 | 208.92 | 220.39 | | |
| T ₈ : Leucas aspera plant extract | 211.02 | 223.02 | 22.19 | 23.80 | 198.84 | 211.91 | | |
| T ₉ : <i>Eucalyptus</i> leaf extract | 215.62 | 225.62 | 23.08 | 24.76 | 202.08 | 215.39 | | |
| T ₁₀ : <i>Hyptis suaveolens</i> plant extract | 212.29 | 224.39 | 22.92 | 24.59 | 200.41 | 213.60 | | |
| T ₁₁ : Hand weeding at 20 and 40 DAS | 238.63 | 247.75 | 32.28 | 34.64 | 223.01 | 235.81 | | |
| T ₁₂ : Unweeded control | 207.43 | 215.83 | 18.98 | 20.36 | 200.37 | 205.64 | | |
| CD (p=0.05) | 10.56 | 15.68 | 3.77 | 4.26 | 9.26 | 12.87 | | |

Table 5. Post harvest soil available major nutrient status (kg ha⁻¹) of direct seeded rice as influenced by different weed management practices

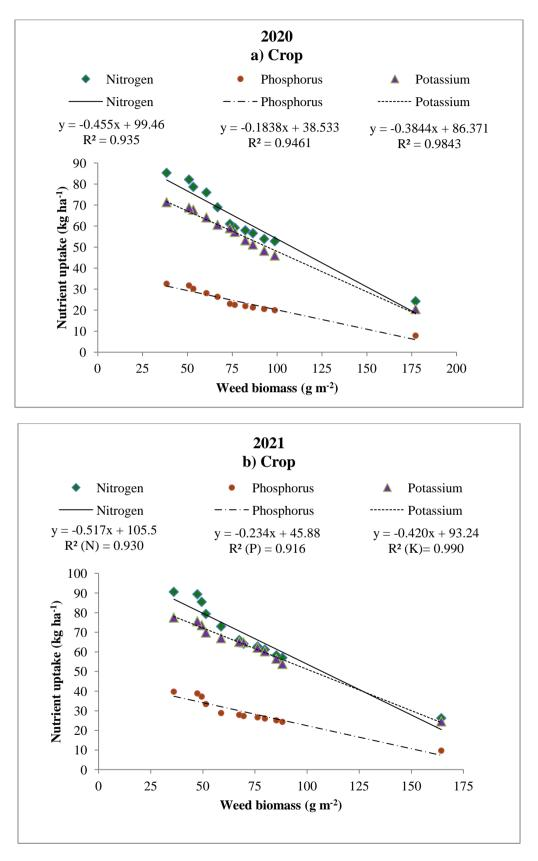


Fig. 2. Relationship between weed biomass and nutrient uptake by the direct seeded rice during a. 2020 and b. 2021

Poojitha et al.; IJPSS, 34(23): 1093-1104, 2022; Article no.IJPSS.93511

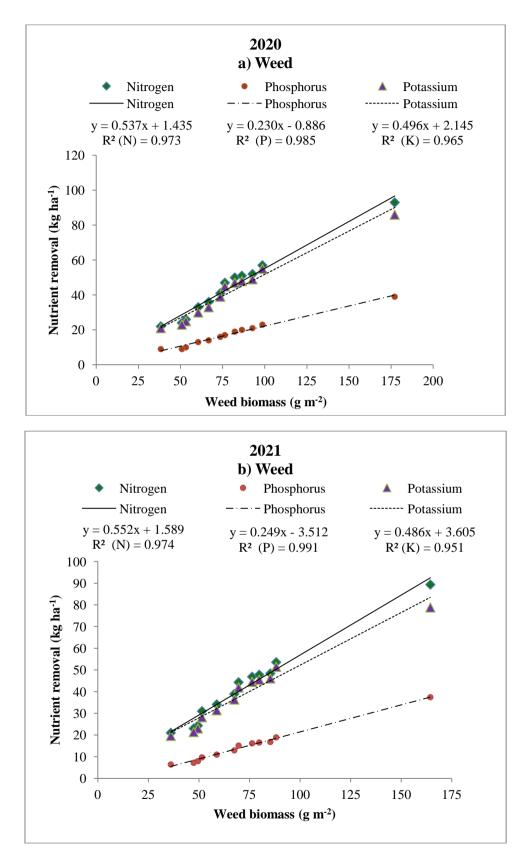


Fig. 3. Relationship between weed biomass and nutrient uptake by weeds during a. 2020 and b. 2021

as post emergence and bensulfuron methyl + pretilachlor 6.6 GR 660 g a.i. ha⁻¹ as preemergence (Table 5). Significantly lower soil available nitrogen, phosphorus and potassium were reported in unweeded control after the harvest of the crop.

It is a well-known fact that weeds are silent robbers and usually uptake nutrients at a rapid rate than crop plants. Higher weed density in unweeded control along with the ability to grow much faster and denser than the rice crop enables them to absorb more nutrients from the soil thereby reducing the soil nutrient status. Hence, the soil nutrient status was recorded in inverse order of weed density.

4. CONCLUSION

Application of bispyribac sodium 10 SC 40 g a.i. ha⁻¹ as post emergence or bensulfuron methyl + pretilachlor 6.6 GR 660 g a.i. ha⁻¹ as preemergence were found to be effective in controlling weed flora of direct seeded rice. The reduction of weed flora in these treatments has attributed for better nutrient uptake by the crop there by resulting in higher productivity of direct seeded rice.

ACKNOWLEDGEMENTS

I would like to acknowledge KSTEPS, DST, Govt. of Karnataka for providing support and financial assistance to the research work.

COMPETING INTERESTS

Authors have declared that no competing interests exist.

REFERENCES

- 1. USDA. Global Market Analysis, Foreign Agricultural Service, circular series, WAP 6-12, June. 2022.
- Kaur J, Singh A. Direct seeded rice: Prospects, problems/constraints and researchable issues in India. Curr Agric Res J. 2017;5(1):13-18.
- Pandey S, Velasco L. Economics of direct seeding in Asia: patterns of adoption and research priorities. In: Proceedings of the International Workshop on Direct Seeding in Asian Rice Systems: Strategic Research Issues and Opportunities. 25-28th January 2002, Bangkok, Thailand. International

Rice Research Institute, Los Banos, Philippines, 3-14. 2002.

- Kachroo D, Bazaya BR. Efficacy of different herbicides on growth and yield of direct wet seeded rice sown through drum seeder. Ind J Weed Sci. 2011;43(1&2):67-69.
- Roy JB. Weed dynamics and yield of direct seeded upland rice (Oryza sativa L.) under integrated weed management practices. M.Sc. (Agri.) Thesis, Orissa Univ. Agric. Tech., Bhubaneswar. 2016.
- Chaba AA. With 34% rise in direct sowing of rice this year, Punjab farmers save Rs. 600 cr, 30% ground water. Available: https://indianexpress.com/article/cities/cha ndigarh/rise-in-direct-sowing-of-rice-thisyear-punjab-farmers-save-ground-water-6501223. 2020.
- 7. Singh M, Singh RP. Influence of crop establishment methods and weed management practices on yield and economics of direct-seeded rice (*Oryza sativa L.*). Ind J Agron. 2010;55(3):224-229.
- 8. Molisch H. The influence of one plant on another, allelopathy. 1937.
- 9. Rice EL. Allelopathy; Academic Press: New York, 353. 1974.
- Macias FA, Olive RM, Simone AM, Galindo JCG. What are allelochemicals? In Allelopathy in Rice; Olofsdotter, M., Ed.; International Rice Research Institute: Los Banos, Philippines, 69–79. 1988.
- 11. Piper CS. Soil and plant analysis. Inter Sci. Pub., Inc., New York. 1966.
- Jackson ML. Soil chemical analysis. Prentice-Hall. Inc. Engle Wood Cliffs, New Jersey. 1973.
- 13. Subbaiah BV. Asija GL. A rapid procedure for the determination of available nitrogen in soils. Curr Sci. 1956;31:196.
- Gomez KA, Gomez AA. Statistical procedures for agricultural research. 2nd Edition, Willey-Inter Science publications, New York, USA, 680. 1984.
- Suresh K, Rana SS, Navella C, Ramesh. Mixed weed flora management by bispyribac-sodium in transplanted rice. Ind J Weed Sci. 2013;45(3):151-155.
- Prakash J, Singh R, Yadav RS, Vivek, Yadav RB, Dhyani BP, Sengar RS. Effect of different herbicide and their combination on weed dynamics in transplanted rice. Res J Chem Envtl Sci. 2017;5(4):71-75.

- Dhanapal GN, Sanjay MT, Nagarjun P, Sandeep A. Integrated weed management for control of complex weed flora in directseeded upland rice under Southern transition zone of Karnataka. Ind J Weed Sci. 2018;50(1):33-36.
- Kumaran ST, Kathiseran P, Muraliarthanari C, Chinnusamy, Sanjivkumar V. Efficacy of new herbicide (bispyribac sodium 10% SC)

against different weed flora, nutrient uptake in rice and their residual effects on succeeding crop of green gram under zero tillage. J Appl Nat Sci. 2015;7(1):279-285.

 Barla S, Upasani RR, Beck AM. Performance of direct-seeded rice under different nutrient and weed management practices. Ind J Weed Sci. 2021;53(2):135-41.

© 2022 Poojitha et al.; This is an Open Access article distributed under the terms of the Creative Commons Attribution License (http://creativecommons.org/licenses/by/4.0), which permits unrestricted use, distribution, and reproduction in any medium, provided the original work is properly cited.

Peer-review history: The peer review history for this paper can be accessed here: https://www.sdiarticle5.com/review-history/93511