

Journal of Experimental Agriculture International

Volume 46, Issue 1, Page 77-86, 2024; Article no.JEAI.111683 ISSN: 2457-0591 (Past name: American Journal of Experimental Agriculture, Past ISSN: 2231-0606)

Soil Dynamics for Carbon Buildup in Different Land Use Systems in the South Region of Gujarat, India

S. Bhalawe ^{a*}, D. Nayak ^b, A. S. Lodhi ^a, R. K. Thakur ^a, S. K. Rai ^a and A. Shrivastava ^a

 ^a College of Agriculture Balaghat, Jawaharlal Nehru Krishi Vishwavidyalaya, Jabalpur, Madhya Pradesh, India.
^b College of Forestry, Navsari Agriculture University, Navsari, Gujarat, India.

Authors' contributions

This work was carried out in collaboration among all authors. All authors read and approved the final manuscript.

Article Information

DOI: 10.9734/JEAI/2024/v46i12296

Open Peer Review History:

This journal follows the Advanced Open Peer Review policy. Identity of the Reviewers, Editor(s) and additional Reviewers, peer review comments, different versions of the manuscript, comments of the editors, etc are available here: https://www.sdiarticle5.com/review-history/111683

Original Research Article

Received: 14/11/2023 Accepted: 18/01/2024 Published: 22/01/2024

ABSTRACT

Soil dynamics for carbon build-up vary across different land use systems. Understanding the soil dynamics and land use system management practices that contribute to carbon build-up is essential for designing effective carbon sequestration strategies. In a recent study, fifteen different land use systems were examined, including agriculture land-use systems, tree plantation land-use systems, and agroforestry land-use systems. The study assessed the potential of these land use systems to store carbon based on the extent of tree components. Various physical and chemical characteristics of the soil and their impact on soil carbon conservation were also investigated. The results showed that as the number of tree components increased, the soil pH and bulk density decreased from 6.10 to 5.55, and 1.48 to 1.33g/cm3. The available soil nitrogen was significantly higher in tree plantation land-use systems than in agriculture land use systems while soil moisture was higher in the latter. Tree components increase soil carbon build-up and agroforestry land use systems fulfill the requirement for human and environmental balance.

J. Exp. Agric. Int., vol. 46, no. 1, pp. 77-86, 2024

^{*}Corresponding author: E-mail: sbhalawe@jnkvv.org;

Keywords: Agroforestry; bulk density; land use systems; soil carbon; soil dynamics.

1. INTRODUCTION

Soil dynamics, or the physical, chemical, and biological processes that occur within the soil. can be significantly influenced by different land use systems. The repercussions of soil dynamics within different land use systems are multifaceted, wielding significant implications for environment, agriculture, the and the sustainability of ecosystems. Carbon buildup, a term encapsulating the accumulation and storage of carbon in diverse forms across ecosystems, predominantly in the soil and vegetation, stands as a pivotal facet of these consequences [1]. This process plays a crucial role in mitigating climate change by removing carbon dioxide (CO₂) from the atmosphere and storing it in longterm reservoirs. Carbon buildup is a key component of carbon sequestration, which involves capturing and storing carbon to reduce the concentration of greenhouse gases in the atmosphere. Several key facets characterize carbon buildup, with one pivotal aspect being the accumulation of organic matter through the incorporation of plant residues. In this intricate process, decomposed plant materials, including leaves, branches, and roots, actively contribute to the organic matter content in the soil. This assemblage forms a substantial reservoir of stored carbon, playing a crucial role in the intricate carbon cycle within ecosystems. Soil microorganisms, functioning as nature's recyclers, play a dynamic role in this ecological drama. These microscopic actors break down organic matter through a myriad of biochemical processes, effectively converting it into stable forms of carbon. As microbial communities thrive in the soil, their enzymatic prowess transforms once-living plant material into enduring carbon structures, fostering the resilience and carbon storage capacity of the soil. This microbial activity plays a vital role in the buildup of soil carbon. Global climate change, considered to be one of the most serious threats to the environment, has been at the center of scientific and political debate in recent years. The undeniable reality of climate change, specifically global warming, is accompanied by a notable degree of uncertainty regarding the dynamics of this warming phenomenon. Addressing this challenge involves exploring options such as reducing carbon emissions and sequestering carbon in plant biomass. However, it's crucial to recognize that soils, too, emerge as a potent player in mitigating climate change, serving as an effective carbon sink [2]. Scientists estimate that the global potential of soil carbon sequestration is 0.4 to1.2 Gt C/yr, or an amount equal to roughly 5 to 15 percent of total man-made CO₂ emissions [3]. To be most effective, CO₂ must be fixed into long-lived pools (or "sinks"). The soil organic carbon sinks capacity depends on land use and its management. Soil management strategies for carbon sequestration include three approaches. First, management of soil to maintain higher than existing levels of soil organic matter. Second, to manage carbon degraded soils so as to restore soil organic matter levels. Third, enlarging soil organic carbon and micro-aggregation. Sub-soil organic carbon can be increased by growing deep rooted plants (trees/crops) and deep ploughing. Eco-friendly farming practices like organic farming, precision farming and agroforestry a great potential to enrich soil with organic carbon through sequestrating carbon in soils. In order to exploit this vastly unrealized potential of C sequestration through agroforestry in both subsistence and commercial enterprises in the tropics and the temperate region, innovative policies, based on rigorous research results, have to be put in place. Research efforts are needed to quantify the carbon sequestration capacity of these practices and recommend sustainable land use systems with better carbon sinks and promising economic gains that can be adopted by farmers.

2. MATERIALS AND METHODS

Study site: Geographically, Navsari is situated at 20.95° North latitude, 75.90° East longitude and at an altitude of 12.0 meters above mean sea level (MSL). It is located in South Gujarat with heavy rainfall zone I (Agro-ecological situation-III) according to agro-climatic conditions, and within the Collge instructional farm which is 12 km away east of the Arabian Seashore Dandi. The average annual precipitation is 1355 mm. Monsoon commences mostly from the second week of June and lasts until the first week of October. Most of the rainfall is received from Southwest monsoon, concentrating in the months of July and August. Winter starts from November with mild cold and lasts up to February. December and January are the coldest months of the year. Summer commences in midfebruary and ends in mid-June. April and May are the hottest months of the year. The soil of the experimental site is dark gravish brown type with flat topography. The soil has medium to poor drainage and good water-holding capacity. The predominant mineral clav is montmorillonite.Fifteen different land use systems, in order of increasing tree component with sole agriculture and horticulture crops, representing agriculture field, paddy- Oryza sativa L. (OS), horticulture field sugarcane-Saccharum officinarum L. (SO) and banana-Musa paradisiaca L. (MP), tree plantation sapota- Manilkara achras L. (MA), Mango-Mangifera indica L.(MI), teak- Tectona grandisL.f. (TG), Killai- Albizzia procera (Roxb.)Benth. (AP), Eucalyptus- Eucalyptus clones (EC), Casuarina-Casuarina equisetifoliaL.ex J.R.&C.Fraser (CE),

Shisham- Dalbergia latifoliaRoxb. (DL), Jatropha-Jatropha curcas L., (JC) Arjun- Terminalia arjuna (Roxb.ex DC.) Wight & Arn. and three agroforestry land use systems Rice + Boundary plantation (*Tectona grandis* L.f.) (RTG), Sugarcane + Boundary Plantation (*Casuarina equisetifolia* L. ex J.R. & C. Fraser), (SCE) and Banana + Boundary plantation (*Tectona grandis*) (BTG) were selected for comparison their carbon sequestration potential. Table 1; showed the detail of different land use systems with 15 treatments with 03 replication, number of tree/hectare, crop and plant space etc. were taken for observations.

Table 1. Details of different land use systems	5
--	---

S.no	Treatments (Land use systems	Tree spacing (m)	Crop spacing (cm)	Season of crop/ Planting Year	No of trees (Per hectare)	Plot size m ²
1	Agriculture land use systems	(S ₁)				
а	Oryza sativa L. (OS)		20 x 20	Kharif		10 x 10
b	Saccharum officinarum L. (SO)		30 x 90	Kharif		
С	Banana- <i>Musa paradisiaca</i> L. (MP)		1.8 x 1.8 (m)	Kharif	300	_
2	Tree plantation land use syste	ems (S₂)				
а	Manilkara achras L. (MA),	8 x8		1994	156	10 x 10
b	Mango- <i>Mangifera indica</i> L. (MI)	8 x8		1990	156	
С	Teak- <i>Tectona grandi</i> sL.f. (TG),	3 x3		1990	1111	_
d	Killai- Albizzia procera (Roxb.) Benth. (AP)	3 x3		1995	1111	_
е	Eucalyptus- <i>Eucalyptus clones</i> (EC),	2 x2		2009	2500	_
f	Casuarina- Casuarina equisetifoliaL.ex J.R.&C.Fraser (CE),	2x 2		2009	2500	_
g	Shisham- <i>Dalbergia</i> <i>latifolia</i> Roxb. (DL),	3 x 3		1991	1111	-
h	Jatropha- Jatropha curcas L.,(JC)	2 x 2		2006	2500	_
i	Arjun- <i>Terminalia arjuna</i> (Roxb.ex DC.) Wight & Arn. (TA)	4 x 4		1990	400	-
3	Agroforestry land use system	s (S₃)				
а	Rice + Boundary plantation (<i>Tectona grandis</i> L.f.) (RTG),	5 x 5	20 x 20	1999	400	10 x 10
b	Sugarcane + Boundary Plantation (<i>Casuarina</i> <i>equisetifolia</i> L.ex J.R.&C.Fraser), (SCE)	3 x 3	30 x 90	2006	1111	-
С	Banana + Boundary plantation (<i>Tectona grandis</i>) (BTG)	5 x 5	1.8 x 1.8 (m)	2002	400	_

Sr. No.	Parameters	Method employed
1.	Organic carbon (%)	Walkley and Black [4]
2.	Available N (kg/ha)	Alkaline permanganate method [5]
3.	pH of soil	Potentiometric method [5]
4.	Bulk density (g/cm ³)	Core sample method [6]

Table 2. Different methods used for soil sample analysis

2.1 Soil Sample Collection and Preparation

Soil specimen samples from different land-use systems were collected from different soil depths of 0-10cm, 10-20cm, and 20-30 cm in triplicate. The composite soil samples for each depth were obtained by mixing three samples. For analysis of soil physio-chemical, samples were air dried in the shade, ground with a wooden pestle, passed through 2 mm sieve and stored in cloth bags. Table 2 showed the different depth soil sample physio-chemical analysis methodology. Soil organic carbon pool inventory (Mg/ha) for a specific depth was computed by multiplying the soil organic carbon expressed as g/kg with bulk density (g/cm³) and depth of soil (cm) [7].

2.2 Data Analysis

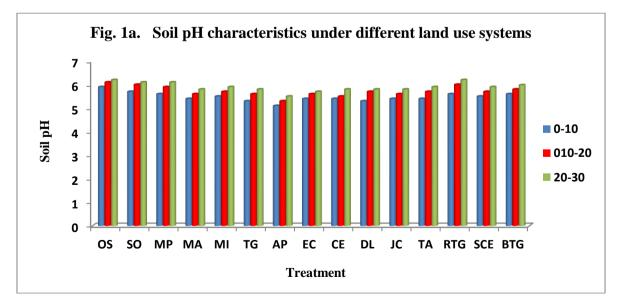
The experimental data were subjected to statistical analysis per the procedure suggested by Gomez and Gomez [8]. The treatment differences were tested by an 'f' test of significance based on the null hypothesis. The appropriate standard error (S.Em.±) was calculated in each case and critical difference (C.D.) at 5 percent level of probability was worked out to compare the treatment means, where the treatment effects were significant.

3. RESULTS AND DISCUSSION

The soil pH was observed to decrease in the land use systems where the number of trees increased in sole tree plantation. In the sole agriculture field, the paddy (OS) pH was 6.20 and the tree plantation of Albizzia procera (AP) had a pH of 5.5 (Fig. 1a). The reaction among soil in each land use system, approached neutral as the soil depth increased. The decrease in soil pH observed in tree component land use systems such as in Albizzia procera (AP) can be ascribed to а higher organic matter decomposition rate which results in the production of organic acid during decomposition. As well as similarly extent of organic matter was higher in surface layers and low in the deeper layer as a result the pH in the deeper layer

approached neutral. Similar results were found in Chavan et al. [9]; Bhalawe et al. [10]; Contractor and Badnur [11]. Chakravarty and Barthakur [12] reported the low soil pH under tree plantation which is attributed to the leaching of base and enhancement of the weathering process giving rise to high A1 levels. Soil bulk density was higher in the agriculture field than in tree plantation land-use systems. Paddy soil (OS) bulk densitv was 1.48g/cm3 mean and in 1.33g/cm3 Albizzia procera (AP) tree plantation. The decrease in soil bulk density in all treatments (agriculture land-use system. agroforestry land-use system and Tree plantation land-use systems) is directly proportional to the depth of soil sample. Higher bulk density is expected in the agriculture field (Paddy) as a result of tillage intensity. Lower bulk density is influenced by tree components. Results of the study showed that bulk density decreases in tree plantation land-use systems and agroforestry land use system. Tree components increase organic matter which leads to better soil structure and porosity of the soil. Moreover, tree components decrease the area for tillage (agroforestry land-use systems) as bulk density is inversely proportional to tillage intensity [13-15]. Soil moisture content was found higher in the paddy (OS) field and generally lower in both the tree plantation land-use systems and agroforestry land use systems. Soil moisture content also increased with the soil depth in all land use management systems (Fig. 1c). The soil moisture content was higher in paddy (OS) field due to the management practices for rice cultivation. The observed increase in soil moisture content with an increase in tree component in Fig. 1c is attributed to the conservation of water by an increase in organic matter and better soil structure. More [16] reported that a one percent increase of soil organic carbon, can store 14.4 liters of extra available water per square meter in top 30 cm of soil. The lowest soil moisture content was found in the plantation of Casuarina equisetifolia (CE) due to the needle-like leaf structure of the plant which is less effective in conserving soil moisture (Lots of literature can support this claim) as well as absence of any management practices for a long time. The available nitrogen in the soil is influenced by the different land-use systems. In the agriculture land-use systems, the soil available nitrogen ranges from 237.52kg/ha to 287.78 kg/ha (Fig. 1d), slightly lower than in tree plantation land-use systems. The higher soil nitrogen in S. officinarum was the result of land management practices where gypsum and farm vard manure (FYM) were applied. Gypsum enables nutrient availability by correcting pH while farm yard manure increases microbial activity. O.sativa on the other hand requires intensive cultivation and harvesting. As a result, N is lost through biomass removal, soil leaching, and volatilization [17-21]. The tree plantation land-use systems showed comparable soil nitrogen with T. grandis having the highest mean of (315.65kg/ha and C. equisitefolia having the lowest soil nitrogen. Tree litters have significant impact on the available N in the soil. The degree of accumulation of organic matter, and their decomposition determines the extent of available N. Soil Nitrogen is usually higher in areas with tree or mixed vegetation. The same observation was reported in a study of several species such B. bambos, C. siamea, C. equisetifolia, E. L.leucocephala, T.grandis, tereticornis. and Ceiba pentandra where soil nitrogen was significantly higher in areas with tree cover than barren land. Similar observation was also reported by Tandel [22]. However, the amount of nutrient available in the soil also depends on the nature and characteristics of litters found on the soil surface. Litters of high lignin and cellulose decompose slowly than litters with higher starch

content. Thus, decomposition is positively correlated to soil N content [23]. This simply explains the variability of soil N among various Land-use systems. The combined crops and tree cultivation practices in same plot shows maximum available nitrogen in the soil when O. sativa is grown with T. grandis (RTG; 296 kg/ha) as compared to M. paradisiaca grown with T. grandis (MTG;295 kg/ha) and S. officinarum grown with C. equisetifolia (SCE:295 kg/ha), respectively. The probable reason is higher amount of tree leaf litter biomass returns to soil, combined with decay of roots contribute to the improvement of nitrogen status in soil as well as higher availability of cellulose and hemicelluloses in leaf litter, easy decay and release nutrient availability in soil as well in cropping O. sativa uptake of nitrogen may be lower as compared to M. paradisiaca and S. officinarum. Similar results were reported by Bhusara [24] during experiment in Valsad, District, Gujarat. Soil organic carbon is a function of vegetation, rainfall and temperature, and a determining factor of soil quality, productivity and C sequestration potential. Soil organic carbon of different land-use systems vary greatly. This observation is also reported [25] where vegetation types lead to variation in soil organic carbon. In agriculture land-use systems, higher organic carbon (0.70%) was observed in S. officinarum while lower organic carbon was obtained in O. sativa. (0.50%). The percentage of organic carbon decreases with increasing soil depth as a higher amount of plant biomass was confined within the surface and subsurface layer of soil.



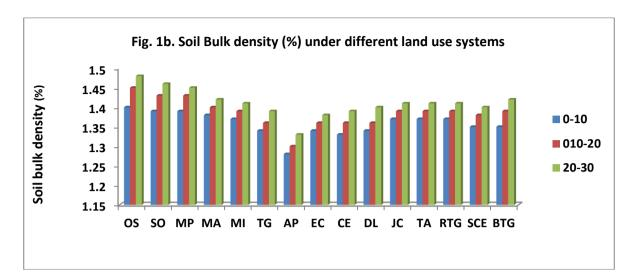
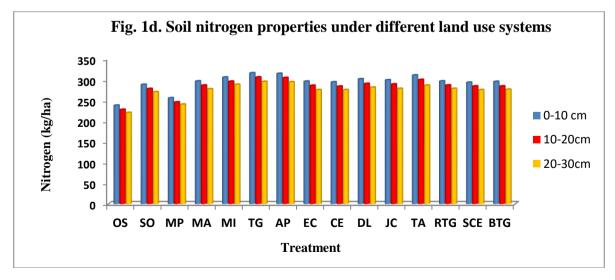
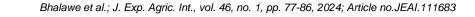


Fig. 1c. Soil moisture under different land use systems 40 35 30 25 Soil moisture 0-10 20 010-20 15 20-30 10 5 0 AP EC SO MP CE JC TA RTG SCE BTG OS MA MI ΤG DL Treatmen



Bhalawe et al.; J. Exp. Agric. Int., vol. 46, no. 1, pp. 77-86, 2024; Article no.JEAI.111683



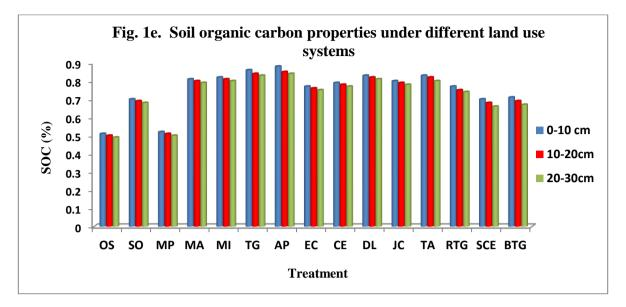


Fig. 1. Effect of soil physical and chemical characteristics under land use systems

S.no.	Treatments		Soil depth					
	(Land use systems	(0-10 cm)	(10-20 cm)	(20-30 cm)	-			
1	Agriculture land use systems (S ₁)							
а	Oryza sativa L. (OS)	7.95	7.10	6.25	7.10			
b	Saccharum officinarum L. (SO)	8.20	7.58	6.99	7.59			
С	Banana- <i>Musa paradisiaca</i> L. (MP)	8.00	7.50	6.80	7.43			
2	Tree plantation land use systems (S ₂)							
а	Manilkara achras L. (MA),	14.10	11.95	9.80	11.95			
b	Mango- Mangifera indica L. (MI)	14.88	12.64	10.20	12.57			
С	Teak- Tectona grandisL.f. (TG),	17.42	14.50	12.80	14.91			
d	Killai- <i>Albizzia procera</i> (Roxb.)Benth. (AP)	18.5	17.20	16.35	17.35			
е	Eucalyptus- <i>Eucalyptus clones</i> (EC),	11.50	10.45	9.20	10.38			
f	Casuarina- Casuarina equisetifoliaL.ex J.R.&C.Fraser (CE),	12.98	11.10	9.50	11.19			
g	Shisham- <i>Dalbergia latifolia</i> Roxb. (DL),	15.95	13.60	11.20	13.58			
h	Jatropha- Jatropha curcas L.,(JC)	13.50	11.40	10.10	11.67			
i	Arjun- <i>Terminalia arjuna</i> (Roxb.ex DC.) Wight & Arn. (TA)	16.10	13.64	12.10	13.95			
3	Agroforestry land use systems (S ₃)							
а	Rice + Boundary plantation (<i>Tectona grandis</i> L.f.) (RTG),	13.45	11.25	10.10	11.60			
b	Sugarcane + Boundary Plantation (<i>Casuarina equisetifolia</i> L.ex J.R.&C.Fraser), (SCE)	11.85	10.22	9.44	10.50			
С	Banana + Boundary plantation (<i>Tectona grandi</i> s) (BTG)	12.98	10.65	9.20	10.94			
	Average	13.16	11.39	10.00				

Note: CD $_{(p=0.05)}$, land use-1.62, soil depth-0.65, interactions: land use x soil depth $_{1--n}$ -1.84, soil depth x land use $_{1--n}$ -2.24

Higher plant population and farm yard manure in S. officinarum (So) also helped increase soil organic carbon while intensive cropping practices as in O. sativa (OS) reduced SOC through crop harvesting. Similar results were reported by (18, 19, 20 and 21). The plantation of trees data indicate that the available soil organic carbon was found highest (AP: 0.88%) in A. procera, which was at par with tree plantation of T. grandis (TG 0.86%), T. arjuna (TA 0.82%), D. latifolia (DL; 0.82%) and M. indica (MI; 0.81%), M. achras (MA; 0.80%) and it was lowest in Eucalyptus clones (EC; 0.77%) respectively (Fig. 1e). This may happen because of enhanced stock of leaf litter in the tree based land use systems. The abundant leaf litter or pruned biomass returns to soil, combined with decay of roots contribute to the improvement of organic matter under complex land use systems [26]. Our findings are also supported by (22). From the agroforestry land use system combined crops and trees practices shows that maximum (0.76%) available soil organic carbon in (RTG) O.sativa grown with T.grandis, which was at par *M.paradisiaca* grown with T.grandis with (BTG;0.70%) and S.officinarum grown with C.equisetifolia (SCE;0.69%), respectively. This may be due to abundant tree leaf litter biomass returns to soil, combined with decay of roots contribute to the improvement of organic matter. Similar observations were recorded by Singh et al. [27] in Acacia nilotica based agroforestry systems and that tree canopy contribute toward nutrient conservation, soil amelioration and nutrient availability. Tree plantation land-use systems topped the overall soil carbon stock in tons per hectare followed by agroforestry landuse systems and agriculture land-use systems (Table 3). The highest average soil carbon stock was recorded in A. procera (AP) (17.35t/ha) then T.grandis (TG), T.arjuna (TA), and finally D. latifolia. The Agroforestry land-use systems RTG recorded 13. 45t/ha and agriculture land-use systems paddy recorded the lowest SOC. Land use influences largely SOC storage [28]. In landuse systems where the tree predominates, differences in SOC are attributed to differences in tree species [29], and their characteristics. Consequently, higher SOC is greater in ecosystems with fast-growing species [30] or ecosystems associated with arbuscular mycorrhiza [31]. Moreover, more organic matter returns to the soil in the form of leaves, bark, fruits and flowers that promote SOC [32]. Loss of SOC is mainly due to crop removal and erosion during intensive cultivation as in the case of paddy (SO).

4. CONCLUSION

Fifteen land uses systems have been studied for this. In which it was seen that agricultural land use, which is a very good source of business along with food, but is unable to maintain environmental balance, whereas in another study, the environment can be balanced by planting trees, but the food requirement for country cannot fulfilled. Therefore, the need is to take a middle path, a land which can provide income and food and still has a capability of storing sufficient carbon. are called agroforestry, in which These trees are planted along with agricultural crops. which can balance the environment and also fulfill the need for food. Along with fulfill the purpose of carbon storage. Thus agroforestry land use system is the best option like Rice + Boundarv plantation (Tectona grandis) Sugarcane + Boundary Plantation (Casuarina equisetifolia), (SCE) and Banana + Boundary plantation (Tectona grandis) (BTG) compare to sole tree plantation and sole cropping land use systems.

ACKNOWLEDGEMENT

The authors are very much thankful to Department of Agroforestry, College of Forestry, Navsari Agriculture University, Navsari (Gujarat) for providing facilities.

COMPETING INTERESTS

Authors have declared that no competing interests exist.

REFERENCES

- Babu S, Singh R, Avasthe R, Kumar S, Rathore S, Singh VK, Ansari MA, Valente D, Petrosillo I. Soil carbon dynamics under organic farming: Impact of tillage and cropping diversity. Ecological Indicators. 2023;147:109940.
- Malhman JD. Uncertainties in projections of human caused climate warming. Current Scienc. 1997;27:1416-1417.
- IPCC. Land Use, Land-use change and forestry. Special Report. Cambridge University Press. 2010;377.
- Walkley A, Black IA. An examination of the degtjareff method for determining organic carbon in soils: Effect of variations in digestion conditions and of inorganic soil

constituents. Soil Science.1934;63:251-263.

- 5. Jackson ML. Soil Chemical Analysis. Prentice Hall, New Jersey. 1967;498.
- 6. Piper CS. Soil and plant analysis. Academic Press, New York; 1950.
- Carlos JD, Carlos C, Cerri WAD, Lal R, Solismar P, Filho V, Marisa C, Piccolo BEF. Organic matter dynamics and carbon sequestration rates for a tillage chrono sequence in Brazilian Oxisol. Soil Science Society of America Journal. 2001;65 (5):1486-1499.
- Gomez KA, Gomez AA. Statistical procedure for agriculture Research (2nd ed.), Johan Willey and Sons, Inc. New York. 1984;680.
- 9. Chavan KN, Kenjale RY, Chavan AS. Effect of Forest Tree Species on Properties of Lateritic Journal of the Indian Society of Soil Science.1995;43(1):43-46.
- 10. Bhalawe S, Kukadia MU, Nayak D. Nutrient release pattern of decomposited leaf litter in different multipurpose trees. Indian Forester.2013;139(3):212-213.
- 11. Contractor RM, Badnur VP. Effect of Forest Vegetation on Properties of a Vertisols, Journal of the Indian Society of Soil Science.1996;44(3):510-511.
- Chakravarty DN, Barthakur BC. Acid soils of Assam Area and extent of acidity. In: Mahapatra I.C., Mandal S.C., Misra C., Mitra G.N., Panda N., (eds), Acid Soils of India, ICAR, New Delhi; 1997.
- 13. Halvorson AD, Brian J, Wienhold BAL.Tillage, nitrogen, and cropping system effects on soil carbon sequestration. Soil Science Society of America Journal. 2002; 66:906-912.
- 14. Baruah TC, Barthakur HP. A text Book of Soil Analysis, Vikas Publishing house PVT LTD, New Delhi; 1997.
- Christine J. YLAD Living Soils Seminars: Eu-rongilly - 14 February, Young - 15 February; 2006.
- 16. More SD. Effect of farm wastes and organic manures on soil properties, nutrient availability and yield of rice-wheat grown on sodic vertisol. Journal Indian Soc. Soil Sci.1994;42(2):253-256.
- 17. Chauhan RPS. Note on evaluation of amendments in sodic soil reclamation in rice-wheat cropping system. Current Agriculture. 1996;20(1-2):97-98.
- 18. Kumar V, Verma KS, Talwar G. Effect of integrated fertilizer use on cane yield and

juice quality of sugarcane. Co-operative Sug.1999;30(7):669-674.

- 19. Meisheri MB, Kaswala RR, Desai RM, Patel KG, Naik PL, Patel MN, Deshmukh VL. Effect of industrial phosphogypsum as an amendment in clayey soil of South Gujarat. A research report submitted to Indo Gulf Corporation (Unit: Birla Copper) by Research Scientist (Soil Science), GAU, Navsari; 2003.
- 20. Bhalawe S, Nayak D, Jadeja DB. Carbon sequestration potential of Agroforestry systems in South Gujarat condition. Green Farming. 2019;10(1):35-40.
- 21. Parthiban KT, Rai V. Trees on farm landstheir effects on soil fetility. Annals Forestry. 1994;2(1):44-51.
- 22. Tandel MB. Influence of tree cover and litter fall on physic-chemical properties of soil and availability of nutrients. M.Sc. Thesis, Navsari Agricultural University, Navsari, Gujarat; 2003.
- 23. Giweta M. Role of litter production and its decomposition and factors affecting the processes in a tropical forest ecosystem: a review. Journal of Ecology and Environment. 2020;44:11
- Bhusara JB. Productivity and carbon sequestration under prevalent agroforestry systems in the Valsad District (Gujarat).
 M.Sc. Thesis, Navsari Agriculture University, Navsari, Gujarat. 2014;38.
- 25. Siswo Kim, H Lee, J, Weon Yun W. Finluence of tree vegetation and tree associated environmental factors on soil organic carbon; Evidence from Kulon Progo community Forestry Yovya karta, Indonesia. Forests. 2023;14(2),365. Available:http://doi.org/10.3390/f14020365
- Kumar BM, George SJ, Suresh TK. Fodder grass productivity and soil fertility changes under four grass + tree associations in Kerala, India. AgroforestrySystems. 2001; 52:91-106.
- 27. Singh BP, Setia R. Wiesmeier M, Kunhikrishnan A. Agricultural management practices and soil organic carbon storage. In book: Soil carbon storage; 2018.
- Pandey A, Soccol CR, Nigam P, Soccol VT, Vandenberghe LPS, Mohan R. Biotechnological potential of agro-industrial residues. II: cassava bagasse. Bioresource Technol. 2000;74(1):81-87.
- 29. Henneron L, Balesdent J, Alvarez G, Barre PBaudin, Cencillon L. Bioenergetic control of soil carbon dynamics across depth. Research square; 2022.

Bhalawe et al.; J. Exp. Agric. Int., vol. 46, no. 1, pp. 77-86, 2024; Article no.JEAI.111683

Available:https://doi.org/10.21203/rs.3.rs-1839440/v1

- Craig P, Ruggiero ED, Frohlich K, Mykhalovskiy E, White M. Taking account of context in population health intervention research: guidance for producers, users and funders of research; 2018. DOI: 10.3310/CIHR-NIHR-01
- Ladegaard PP, Elberling B, Vesterdal L. Soil car-bon stocks, mineralization rates, and CO2 effluxes under 10 tree species on contrasting soil types. Canadian Journal of Forest Research. 2005;35(6):1277-1284.

 Jha MN, Gupta MK, Saxena A, Kumar R. Soil organic carbon store in different forests of India. Indian Forester. 2003;129 (6):714-724.

© 2024 Bhalawe et al.; This is an Open Access article distributed under the terms of the Creative Commons Attribution License (http://creativecommons.org/licenses/by/4.0), which permits unrestricted use, distribution, and reproduction in any medium, provided the original work is properly cited.

Peer-review history: The peer review history for this paper can be accessed here: https://www.sdiarticle5.com/review-history/111683